

ROUND DIFFUSER WITH FIXED PATTERN



VARIANTS

DR160, DR170, DR160P

The painted steel diffuser type DR160 is used for the supply and exhaust of cooled or heated air in facilities such as offices, shopping centres,... The diffuser has a fixed horizontal air pattern and can be used for ceiling or exposed duct mounting.

Fixed horizontal air pattern

For ceiling or exposed duct mounting



TECHNICAL INFORMATION

APPLICATION	Туре	Supply or exhaust
	Airflow direction	Radial horizontal
CONSTRUCTION	Frontplate	Fixed non-protruding circular cones
	Available nominal diameters	Ø160, 200, 250, 315mm
MATERIAL	Standard material	Steel
	Standard finishing	Powder coating RAL9010
	Product finishing options	Powder coating RAL of choice
MOUNTING	Mounting options	With visible screws (DR160) or with central screw fixing (DR170) in com- bination with a mounting bracket (GR003)

QUICK SELECTION

Supply Q _v [m³/h]											
ØN [mm]	L _w										
160	25 dB(A)	202									
100	35 dB(A)	285									
200	25 dB(A)	245									
200	35 dB(A)	346									
250	25 dB(A)	335									
250	35 dB(A)	467									
315	25 dB(A)	479									
313	35 dB(A)	671									







WP210S



PRODUCT KEY

ROUND DIFFUSER WITH FIXED PATTERN FOR LAY-IN IN MODULAR CEILING SYSTEMS D S 7 0 F 0 2 5 0 0 5 9 4 1 -Nominal diameter N (mm): Panel size (mm): 160, 200, 250, 315 594 F: Coated 7: Central screw fixing S: Mounted on panel

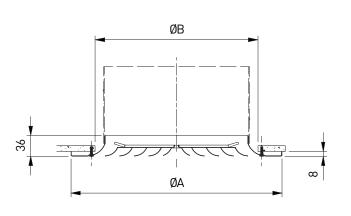
PLENU	PLENUM FOR ROUND CEILING DIFFUSER																									
W	Р		2		1		0		S		-		-	(כ	0	2	2	5	0	0		2	0	0	
vv	P		2				U			: Side	G: H	: Insi	D: D: Ulate f ins	With With ulat sulat	0: 1: h da ed p	Withou With m dampe mper	inal (160, : it mo iount	diam 200, unti	neter N 250, 3 ng stra	1 15 15	Conn	ectio	n dia		(mm):	
					1	1: Central screw fixing																				

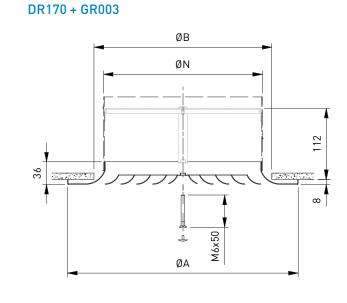
MOUN	MOUNTING BRACKET											
G	R	0	0	3	0	2	5	0				
							neter N 250, 31					

VOLU	ME CON	TROL									
D	Т	0	0	4	0	2	5	0			
	Nominal diameter N (mm): 160, 200, 250, 315										

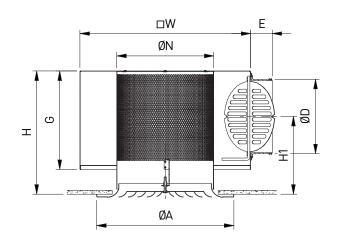
DR160

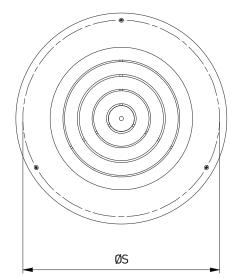




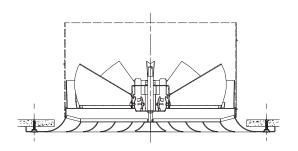


DR170 + WP210S

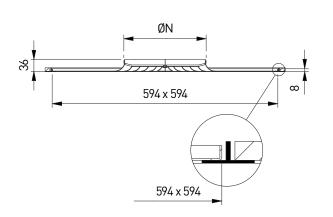


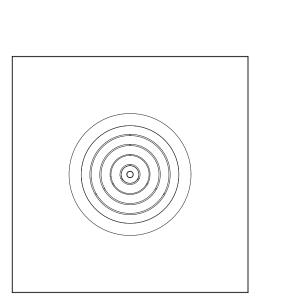


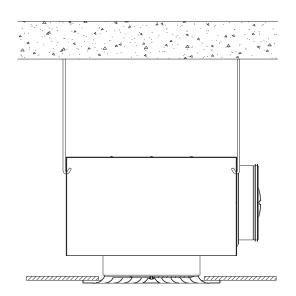
DR160 + DT004



DS170







DIMENSIONS

ØN	ØA	ØB	ØD	E	G	н	H1	ØS	w
160	248	190	125	58	185	249	166.5	223	325
200	298	230	160	58	220	284	184	273	375
250	363	280	200	58	260	324	204	338	450
315	448	350	250	49	310	374	229	423	500

All dimensions in mm

GRADA 28-01-2022 | 4/4